Carbenes |Hot Paper|

## Reversible *N*-Heterocyclic Carbene-Induced α-H Abstraction in Tungsten(VI) Imido Dialkyl Dialkoxide Complexes

Janis V. Musso,<sup>[a]</sup> Mathis J. Benedikter,<sup>[a]</sup> Dongren Wang,<sup>[a]</sup> Wolfgang Frey,<sup>[c]</sup> Hagen J. Altmann,<sup>[a]</sup> and Michael R. Buchmeiser<sup>\*[a, b]</sup>

Abstract: The first reversible N-heterocyclic carbene (NHC) induced  $\alpha$ -H abstraction in tungsten(VI) imido-dialkyl dialkoxide complexes is reported. Treatment of  $W(NAr)(CH_2Ph)_2(OtBu)_2$  (Ar = 2,6-dichlorophenyl, 2,6-dimethylphenyl, 2,6-diisopropylphenyl) with different NHCs leads to the formation of complexes of the type W(NAr)(CHPh)(NHC)(CH<sub>2</sub>Ph)(OtBu) in excellent isolated yields of up to 96%. The highly unusual release of the tert-butoxide ligand as tBuOH in the course of the reaction was observed. The formed alkylidene complexes and tBuOH are in an equilibrium with the NHC and the dialkyl complexes. Reaction kinetics were monitored by <sup>1</sup>H NMR spectroscopy. A correlation between the steric and electronic properties of the NHC and the reaction rates was observed. Kinetics of a deuterium-labeled complex in comparison to its non-deuterated counterpart revealed the presence of a strong primary kinetic isotope effect (KIE) of 4.2, indicating that  $\alpha$ -H abstraction is the rate-determining step (RDS) of the reaction.

Since the characterization of the first tungsten-carbene complexes by Fischer in 1964<sup>[1]</sup> the number of group 6 carbene complexes has steeply increased and yielded a variety of highly applicable developments,<sup>[2–3]</sup> one of the most prominent being the discovery of olefin metathesis-active homogeneous Group 6 catalysts by Schrock.<sup>[4]</sup> The key step in the synthesis of those catalysts is the formation of an alkylidene complex which is—among alternative routes<sup>[5–7]</sup>—usually achieved by

[a] J. V. Musso, M. J. Benedikter, Dr. D. Wang, H. J. Altmann,
Prof. Dr. M. R. Buchmeiser
Institute of Polymer Chemistry, University of Stuttgart
Pfaffenwaldring 55, 70569 Stuttgart (Germany)
E-mail: michael.buchmeiser@ipoc.uni-stuttgart.de
[b] Prof. Dr. M. R. Buchmeiser

- German Institutes of Textile and Fiber Research (DITF) Denkendorf Körschtalstr. 26, 73770 Denkendorf (Germany)
- [c] Dr. W. Frey Institute of Organic Chemistry, University of Stuttgart Pfaffenwaldring 55, 70569 Stuttgart (Germany)
- Supporting information and the ORCID identification number(s) for the author(s) of this article can be found under: https://doi.org/10.1002/chem.202000840.
- © 2020 The Authors. Published by Wiley-VCH Verlag GmbH & Co. KGaA. This is an open access article under the terms of the Creative Commons Attribution License, which permits use, distribution and reproduction in any medium, provided the original work is properly cited.

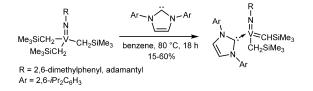
Chem. Eur. J. 2020, 26, 8709-8713

Wiley Online Library

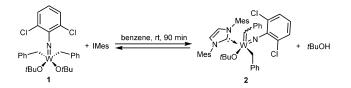
the intramolecular abstraction of an  $\alpha$ -hydrogen atom of an alkyl ligand and elimination of the hydrogen-accepting ligand.<sup>[8–9]</sup> This process is believed to be induced by a sterically crowded coordination sphere around the metal atom.<sup>[10–11]</sup> Nomura and Zhang reported the successful use of NHCs for the  $\alpha$ -H abstraction of vanadium(V) complexes of the type V(*N*R)(CH<sub>2</sub>SiMe<sub>3</sub>)<sub>3</sub> to the corresponding alkylidene complexes V(*N*R)(CHSiMe<sub>3</sub>)(NHC)(CH<sub>2</sub>SiMe<sub>3</sub>) [R=1-adamantyl, 2,6-Me<sub>2</sub>C<sub>6</sub>H<sub>5</sub>, NHC = 1,3-bis(2,6-diisopropylphenyl)imidazole-2-ylidene]

(Scheme 1).<sup>[12]</sup> Those results encouraged us to initiate studies towards the NHC-induced  $\alpha$ -H abstraction in tungsten(VI) imido dialkyl complexes in order to find a more direct route to highly metathesis-active neutral and cationic tungsten imido alkylidene NHC complexes similar to those that have previously been synthesized by our group.<sup>[13]</sup> To our delight, the reaction of W(*N*-2,6-Cl<sub>2</sub>C<sub>6</sub>H<sub>5</sub>)(CH<sub>2</sub>Ph)<sub>2</sub>(OtBu)<sub>2</sub> (1) with 1,3-dimesityl-imidazol-2-ylidene (IMes) led to the rapid formation of the al-kylidene complex W(*N*-2,6-Cl<sub>2</sub>C<sub>6</sub>H<sub>5</sub>)(CHPh)(IMes)(CH<sub>2</sub>Ph)(OtBu) (2) in benzene at room temperature, which was obtained as a 1:1 mixture of the corresponding *syn-* and *anti-*isomer (<sup>1</sup>J<sub>CH</sub>(*syn*) = 118.9 Hz, <sup>1</sup>J<sub>CH</sub>(*ant*) = 140.1 Hz, Scheme 2).

At a first glance, the involvement of one of the tBuO ligands in the  $\alpha$ -H abstraction instead of the alkyl group and its elimination as tBuOH appears surprising. However, the rather shielded  $\alpha$ -carbon in the dialkyl species ( $\delta$ =66.1 ppm) point towards a low alkylidene character of the M–C bond and a full



Scheme 1. Nomura's NHC-induced  $\alpha\text{-H}$  abstraction in vanadium(V) complexes.



Scheme 2. Reaction of 1 with IMes to 2 under concomitant elimination of tBuOH.



involvement of the p-orbital in the M–C, C–H and C–C bonds. In turn, this leads to a lower basicity compared to the fully developed lone pair of the alkoxide.<sup>[14]</sup> Notably, for a quantitative description, the values for  $\delta_{11}$ ,  $\delta_{22}$  and  $\delta_{33}$  would have to be determined. Although the elimination of alkoxides in silica-supported metathesis catalysts has been proposed as a possible deactivation pathway in computational studies,<sup>[15–16]</sup> to the best of our knowledge, this is the first case in organometallic chemistry in which the elimination of an alkoxide ligand is exploited synthetically while the benzyl ligand does not act as an acceptor for the eliminated hydrogen as observed in  $\alpha$ -H abstraction reactions of other tungsten(VI) imido dialkyl dialkoxide complexes.<sup>[9]</sup>

The reaction of 1 with IMes was conducted again in  $C_6D_6$ and monitored by <sup>1</sup>H NMR spectroscopy. At an initial concentration of 37 mm of IMes and 1, the reaction reached its equilibrium state at 40% conversion after 90 min. We hypothesize that the eliminated *t*BuOH is evaporated to a large extent in course of the work-up procedure, thereby shifting the equilibrium towards the product side, which serves as an explanation for the isolated yield of 78%. To prove this assumption, *t*BuOH was added to the isolated alkylidene complex **2**, which indeed resulted again in the described equilibrium.

Single crystals of **2** were grown from a pentane solution at -35 °C. A thermal ellipsoid drawing of the structure is depicted in Figure 1. Compound **2** crystallizes in the monoclinic space group,  $P2_1/n$ , a=1031.21(3) pm, b=2104.93(8) pm, c=1896.91(5) pm,  $\alpha=\gamma=90^\circ$ ,  $\beta=91.105(2)^\circ$ , Z=4. In the solid state, **2** adopts a square pyramidal (SP) configuration with the alkylidene ligand occupying the apical position and all other ligands laying in the equatorial plane. The sterical bulk of the

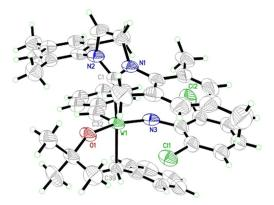
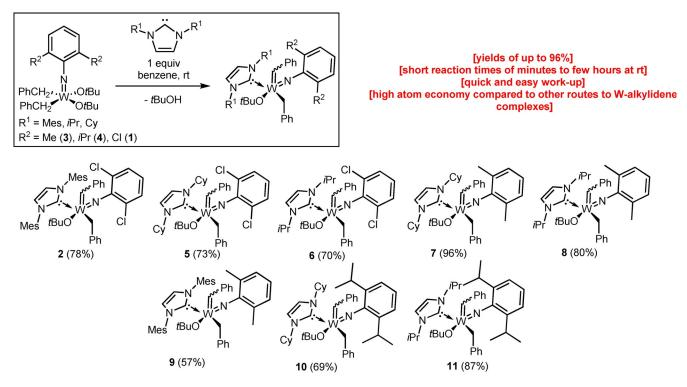


Figure 1. Single crystal X-ray structure of 2 displayed as a thermal ellipsoid plot (50% probability). Relevant bond lengths (pm) and angles (°): W(1)– N(3) 1.704(4), W(1)–O(1) 1.920(4), W(1)–C(32) 1.911(5), W(1)–C(39) 2.250(7), W(1)–C(1) 2.312(6), C(1)–N(1) 1.373(9), C(1)–N(2) 1.371(9); N(3)-W(1)-O(1) 148.9(3), N(3)-W(1)-C(32) 104.9(4), O(1)-W(1)-C(32) 106.1(3), N(3)-W(1)-C(39) 91.7(2), O(1)-W(1)-C(39) 87.3(2), C(32)-W(1)-C(39) 90.0(4), N(3)-W(1)-C(1) 94.3(2), O(1)-W(1)-C(1) 83.1(2), C(32)-W(1)-C(1) 96.8(3), C(39)-W(1)-C(1) 169.5(2), N(1)-C(1)-N(2) 102.5(5).

mesityl groups leads to a high degree of distortion of the SP configuration, which is indicated by a calculated  $\tau_5$  value<sup>[17]</sup> of 0.34. The NHC takes the position *trans* to the benzyl ligand, which shows a rather long bond distance for a W–C single bond of 231.2(6) pm compared to other tungsten alkyl complexes.<sup>[9]</sup> This can be explained by a structural *trans* effect induced by the strong  $\sigma$ -donor properties of the NHC.

A screening of different NHCs and tungsten complexes with a variation of the imido ligands is depicted in Scheme 3. With the exception of **9**, all complexes were obtained in good to ex-



Scheme 3. Scope of NHC-induced  $\alpha\text{-H}$  abstraction.

Chem. Eur. J. 2020, 26, 8709-8713

www.chemeurj.org



cellent isolated yields between 69% (**10**) and 96% (**7**). Reactions were conducted in benzene at room temperature and gave access to the desired products in short reaction times of—in most cases—only several minutes to a few hours. We assume that a 2,6-substitution pattern of the imido-ligand contributes to a crowded coordination sphere and is therefore required for an efficient  $\alpha$ -H abstraction, although we have no experimental evidence, since the preparation of the analogous W(*N*-3,5-dichlorophenyl)(CH<sub>2</sub>Ph)<sub>2</sub>(OtBu)<sub>2</sub> and W(*N*-3,5-dimethyl-phenyl)(CH<sub>2</sub>Ph)<sub>2</sub>(OtBu)<sub>2</sub> complexes failed. While the reaction of the analogous W<sup>VI</sup> imido dineophyl dialkoxide complexes with various NHCs also resulted in the desired  $\alpha$ -H abstraction, the products turned out to be unstable at room temperature and readily decomposed before full characterization could be completed.

It was observed that both the reaction rates and yields highly depend on the combination of the imido ligand the NHC used. Thus, the reaction of IMes and **6** required several days to reach equilibrium and resulted only in a moderate yield of 58% whereas no conversion was observed for the analogous reaction with the more sterically demanding 1,3-di-isopropylimidazol-2-ylidene (IPr).

Similar to **2**, in the solid state, **11** adopts a SP configuration and crystallizes in the monoclinic space group,  $P2_1/c$ , a =2053.71(9) pm, b = 961.56(4) pm, c = 2024.87(9) pm,  $a = \gamma =$  90°,  $\beta =$  112.431(2)°, Z = 4 (Figure 2). The  $\tau_5$  value was 0.016, indicating an almost perfect SP configuration. It can be assumed that the lower degree of distortion originates from the lower steric demand of the isopropyl groups of the NHC compared to **2**. The lower steric bulk of IPr is reflected by higher reaction rates compared to IMes for R<sup>2</sup>=Me (Table 1).

It was anticipated that the reaction kinetics correlate with the Tolman electronic parameter (TEP)<sup>[18-19]</sup> and the percent buried volume ( $(V_{bur})^{[20-21]}$  of the NHC. The kinetics of several

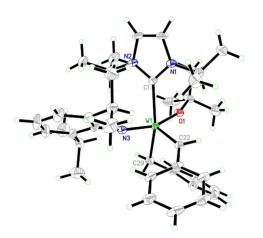


Figure 2. Single crystal X-ray structure of 11 displayed as a thermal ellipsoid plot (50% probability). Relevant bond lengths (pm) and angles (°): W(1)– N(3) 1.7756(19), W(1)–O(1) 1.9049(16), W(1)–C(22) 1.912(2), W(1)–C(29) 2.225(2), W(1)–C(1) 2.279(2), C(1)–N(1) 1.359(3), C(1)–N(2), N(3)-W(1)-O(1) 154.72(8), N(3)-W(1)-C(22) 101.39(10), O(1)-W(1)-C(22) 103.70(9), N(3)-W(1)-C(29) 94.02(9), O(1)-W(1)-C(29) 86.79(8), C(22)-W(1)-C(29) 95.31(10), N(3)-W(1)-C(1) 87.05(8), O(1)-W(1)-C(1) 82.20(8), C(22)-W(1)-C(1) 108.30(9), C(29)-W(1)-C(1) 155.70(9), N(1)-C(1)-N(2) 103.7(2).

<b>Table 1.</b> Reaction kinetics of NHC-induced $\alpha$ -H abstraction.				
$k_{25^{\circ}C}$ (Lmol <sup>-1</sup> s <sup>-1</sup> )	$R^1 = Cy$	$R^1 = {}^{iPr}$	$R^1 = Mes$	
$R^{2} = CI$ $R^{2} = Me$ $R^{2} = iPr$	$1.12 \pm 0.01 \times 10^{-2}$	$\begin{array}{c} 9.24 \pm 0.19 \times 10^{-2} \\ 4.93 \pm 0.09 \times 10^{-3} \\ 4.93 \pm 0.15 \times 10^{-4} \end{array}$	$4.93 \pm 0.15 \times 10^{-4}$	
[a] No conversion.				

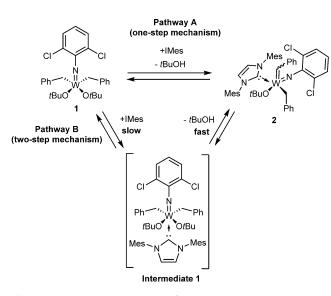
reactions were therefore monitored by <sup>1</sup>H NMR and compared to the steric and electronic properties of the NHCs used as summarized in the literature (Table 2).<sup>[18,21]</sup> The combination of the comparably small and electron-withdrawing 2,6-dichlorophenylimido ligand with 1,3-dicyclohexylimidazol-2-ylidene (ICy) and IPr, both having a %V<sub>bur</sub> of 27.5 and a TEP of 2049.5 cm<sup>-1</sup> and 2050.3 cm<sup>-1</sup>, respectively, resulted in fast reaction rates with  $k_{25^{\circ}C} = 2.27 \times 10^{-1} \text{ Lmol}^{-1} \text{ s}^{-1}$  and  $k_{25^{\circ}C} = 9.24 \times$ 10<sup>-1</sup> Lmol<sup>-1</sup>s<sup>-1</sup> that were pushing the limits of reaction monitoring by <sup>1</sup>H NMR. The rate constant for the reaction of the same complex with the more sterically demanding IMes (36.5% $V_{bur}$ ) was determined as  $k_{25^{\circ}C} = 6.31 \times 10^{-3} \text{ Lmol}^{-1} \text{ s}^{-1}$ . This trend continues in the reactions of 3. With ICy, the highest reaction rate of  $k_{25^{\circ}C} = 1.12 \times 10^{-2} \text{ Lmol}^{-1} \text{ s}^{-1}$  was observed, while the reaction rates with IPr and IMes were determined as  $k_{25^{\circ}C} = 4.93 \times 10^{-3} \text{ Lmol}^{-1} \text{ s}^{-1} \text{ and } k_{25^{\circ}C} = 4.93 \times 10^{-4} \text{ Lmol}^{-1} \text{ s}^{-1}.$ Lastly, the reactions of 4 with IPr and ICy, respectively, revealed smaller rate constants compared to the analogous reactions of 3, which can be explained by the higher steric bulk of the isopropyl groups. This can also be considered the reason for the poor reactivity of 4 and IMes, for which no conversion was observed. No intermediates were observed by NMR In all the monitored reactions, however, their formation could not be fully ruled out at that stage. Therefore, two reaction pathways seemed plausible (Scheme 4).

One feasible pathway proceeds via a *concerted* mechanism (**Pathway A**). The NHC binds to the metal and at the same time *t*BuOH is eliminated without the formation of intermediates. In this case, C–H bond cleavage is involved in the rate-determining step (RDS). On the contrary, a two-step mechanism is plausible, in which the binding of the NHC results in the formation of **Intermediate 1** which, in a consecutive step, undergoes  $\alpha$ -H abstraction (**Pathway B**). The first step has to be slow and therefore the RDS since the buildup of **Intermediate 1** was not observed by NMR. As shown by *Schrock* et al.; deuterium-labeling can be an efficient tool for the elucidation of the mechanistic details of the formation of tungsten alkylidene complexes.<sup>[22]</sup> Therefore, the deuterium-labeled complex **1 d** was synthesized from commercially available toluene-

Table 2. Buried volumes (% $V_{bur}$ ) and Tolman electronic parameters (TEP) of the NHCs used.<sup>[18,21]</sup>

	%V <sub>Bur</sub> (@ 2 Å, AuCl(NHC))	TEP (cm <sup>-1</sup> )
$R^1 = iPr$	27.5	2050.3
$R^1 = Cy$ $R^1 = Mes$	27.5	2049.5
$R^1 = Mes$	36.5	2049.6

www.chemeurj.org

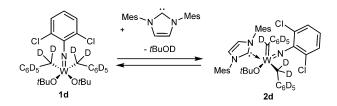


Scheme 4. Plausible reaction pathways for  $\alpha\text{-H}$  abstraction.

d<sub>8</sub> in a radical chlorination reaction using sulfuryl chloride,<sup>[23]</sup> subsequent synthesis of benzylmagnesium chloride-d<sub>7</sub>,<sup>[24]</sup> which in the reaction with W(*N*-2,6-dichlorophenyl)-Cl<sub>2</sub>(OtBu)<sub>2</sub>(THF) gave access to **1d**. The kinetics of the reaction of **1d** and IMes were monitored with the aforementioned technique to obtain a rate constant of  $k_{25^{\circ}C} = 1.49(\pm 0.02) \times 10^{-3} \text{ Lmol}^{-1} \text{ s}^{-1}$  (Scheme 5). A comparison of the kinetics of the non-deuterated complex **1** and the deuterated complex **1d** revealed a kinetic isotope effect (KIE) of k<sub>H</sub>/k<sub>D</sub>=4.2. This can be considered a strong primary KIE<sup>[25]</sup> and is an indication that C– H bond cleavage is involved in the RDS.<sup>[26]</sup> Consequently, coordination of the NHC in pathway B cannot be rate determining. Together with the mechanistic considerations and the observed absence of intermediates in <sup>1</sup>H NMR, we conclude that a concerted mechanism (Pathway A) is operative.

Based on the data outlined above, another reaction mechanism that comprises the deprotonation of the dialkyl complex by the NHC (Scheme 6) is also highly unlikely since signals of intermediary imidazolium salts could not be observed by <sup>1</sup>H NMR spectroscopy.

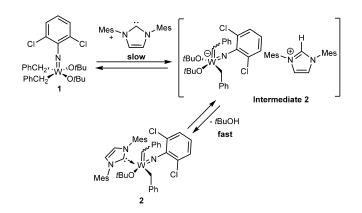
In this hypothetical case, the deprotonation step of the dialkyl complex 1 to **intermediate 2** has to be slow and therefore rate-determining. The subsequent protonation of an OtBuligand, on the other hand, would have to be fast since **intermediate 2** was not observed by <sup>1</sup>H NMR. There are several indications, that this mechanism is not operative. However, Nomura's investigations on the NHC induced  $\alpha$ -H abstraction of





Chem. Eur. J. 2020, 26, 8709 – 8713 www.c

www.chemeurj.org



Scheme 6. Reaction mechanism involving an imidazolium salt.

vanadium(V) trialkyl complexes show that, in some cases, the extremely basic NHCs<sup>[27-28]</sup> with pK<sub>b</sub> values in the range of -6.8 to  $-11.2^{[18]}$  are interchangeable with only mildly basic phosphines such as PMe<sub>3</sub><sup>[29]</sup> having a pK<sub>b</sub> of 5.35 (pK<sub>b</sub> values calculated from the pK<sub>a</sub> values of the conjugated acids in aqueous solution).<sup>[30-31]</sup> In addition, our kinetic measurements suggest that the rate constant is in correlation with the  $\sigma$ -donor properties of the used NHCs whereas no link to basicity was found. The combination of those considerations again leads us to conclude that a concerted mechanism is present.

In summary, the first reversible NHC induced  $\alpha$ -H abstraction in tungsten(VI) imido dialkyl complexes has been accomplished in excellent isolated yields of up to 96%. The reaction sequence can be considered highly atom-economic compared previously published routes to W-alkylidene comto plexes<sup>[6,9,32-33]</sup> since the only byproducts in the 4-step sequence from W(O)Cl<sub>4</sub> are CO<sub>2</sub>, LiCl, MgCl<sub>2</sub> and tBuOH. We found that the reaction kinetics correlate with the electronic and steric properties, both of the imido ligand and the NHC, and the  $\alpha$ -H abstraction is the RDS of the reaction. The formed alkylidene complexes are excellent candidates for the synthesis of highly metathesis active cationic complexes similar to those that have been published previously by our group<sup>[13, 34-36]</sup> since they already contain the NHC that is required for the delocalization of the positive charge.<sup>[37]</sup> We are currently working on those cationic complexes; results will be reported in due course.

## Experimental details and characterization data

The Supporting Information is available free of charge from the publisher.

CCDC 1981737 (2), 1981738 (5) and 1981739 (11) contain the supplementary crystallographic data for this paper. These data are provided free of charge by The Cambridge Crystallographic Data Centre.

## Acknowledgements

Financial support by the Deutsche Forschungsgemeinschaft DFG (grant numbers BU2174/22-1 and 358283783-CRC 1333) is gratefully acknowledged.



## **Conflict of interest**

The authors declare no conflict of interest.

**Keywords:** alpha-hydrogen elimination · alkylidene · N-heterocyclic carbenes · tungsten

- [1] E. O. Fischer, A. Maasböl, Angew. Chem. Int. Ed. Engl. 1964, 3, 580-581; Angew. Chem. 1964, 76, 645-645.
- [2] K. H. Dötz, Angew. Chem. Int. Ed. Engl. 1975, 14, 644–645; Angew. Chem. 1975, 87, 634–635.
- [3] M. Gómez-Gallego, M. J. Mancheño, M. A. Sierra, Acc. Chem. Res. 2005, 38, 44-53.
- [4] R. R. Schrock, Acc. Chem. Res. 1990, 23, 158-165.
- [5] L. K. Johnson, S. C. Virgil, R. H. Grubbs, J. W. Ziller, J. Am. Chem. Soc. 1990, 112, 5384–5385.
- [6] J. C. Bryan, J. M. Mayer, J. Am. Chem. Soc. 1990, 112, 2298-2308.
- [7] L. K. Johnson, R. H. Grubbs, J. W. Ziller, J. Am. Chem. Soc. 1993, 115, 8130–8145.
- [8] R. R. Schrock, J. S. Murdzek, G. C. Bazan, J. Robbins, M. DiMare, M. O'Regan, J. Am. Chem. Soc. 1990, 112, 3875-3886.
- [9] R. R. Schrock, R. T. DePue, J. Feldman, K. B. Yap, D. C. Yang, W. M. Davis, L. Park, M. DiMare, M. Schofield, *Organometallics* **1990**, *9*, 2262–2275.
- [10] W. A. Nugent, J. M. Mayer, J. M. Mayer, Metal-ligand Multiple Bonds: The Chemistry of Transition Metal Complexes Containing Oxo, Nitrido, Imido, Alkylidene or Alkylidene Ligands, Wiley New York: 1988.
- [11] J. Feldman, R. R. Schrock, Prog. Inorg. Chem. 1991, 39, 1-74.
- [12] W. Zhang, K. Nomura, Organometallics **2008**, *27*, 6400-6402.
- [13] D. A. Imbrich, I. Elser, W. Frey, M. R. Buchmeiser, ChemCatChem 2017, 9, 2996-3002.
- [14] C. P. Gordon, K. Yamamoto, K. Searles, S. Shirase, R. A. Andersen, O. Eisenstein, C. Copéret, *Chem. Sci.* 2018, 9, 1912–1918.
- [15] A.-M. Leduc, A. Salameh, D. Soulivong, M. Chabanas, J.-M. Basset, C. Copéret, X. Solans-Monfort, E. Clot, O. Eisenstein, V. P. W. Böhm, M. Röper, J. Am. Chem. Soc. 2008, 130, 6288–6297.
- [16] X. Solans-Monfort, C. Coperet, O. Eisenstein, J. Am. Chem. Soc. 2010, 132, 7750-7757.

- [17] A. W. Addison, T. N. Rao, J. Reedijk, J. van Rijn, G. C. Verschoor, J. Chem. Soc. Dalton Trans. 1984, 1349–1356.
- [18] D. J. Nelson, S. P. Nolan, Chem. Soc. Rev. 2013, 42, 6723-6753.
- [19] T. Dröge, F. Glorius, Angew. Chem. Int. Ed. 2010, 49, 6940-6952; Angew. Chem. 2010, 122, 7094-7107.
- [20] A. Poater, B. Cosenza, A. Correa, S. Giudice, F. Ragone, V. Scarano, L. Cavallo, *Eur. J. Inorg. Chem.* 2009, 1759–1766.
- [21] A. Gómez-Suárez, D. J. Nelson, S. P. Nolan, Chem. Commun. 2017, 53, 2650–2660.
- [22] R. R. Schrock, K.-Y. Shih, D. A. Dobbs, W. M. Davis, J. Am. Chem. Soc. 1995, 117, 6609–6610.
- [23] M. S. Kharasch, H. C. Brown, J. Am. Chem. Soc. 1939, 61, 2142-2150.
- [24] D. C. Griffiths, G. B. Young, Organometallics **1989**, *8*, 875-886.
- [25] H. Kwart, Acc. Chem. Res. 1982, 15, 401-408.
- [26] M. Gómez-Gallego, M. A. Sierra, Chem. Rev. 2011, 111, 4857-4963.
- [27] N. Wang, J. Xu, J. K. Lee, Org. Biomol. Chem. 2018, 16, 8230-8244.
- [28] T. L. Amyes, S. T. Diver, J. P. Richard, F. M. Rivas, K. Toth, J. Am. Chem. Soc. 2004, 126, 4366–4374.
- [29] K. Nomura, X. Hou, Dalton Trans. 2017, 46, 12-24.
- [30] P-Donor Ligands Based in part on the article P-Donor Ligands by C. A. McAuliffe, A. G. Mackie in the *Encyclopedia of Inorganic Chemistry*, 1st ed., Wiley, 2011.
- [31] C. A. Streuli, Anal. Chem. 1960, 32, 985-987.
- [32] W. C. P. Tsang, K. C. Hultzsch, J. B. Alexander, P. J. Bonitatebus, R. R. Schrock, A. H. Hoveyda, J. Am. Chem. Soc. 2003, 125, 2652–2666.
- [33] S. F. Pedersen, R. R. Schrock, J. Am. Chem. Soc. 1982, 104, 7483-7491.
- [34] M. J. Benedikter, R. Schowner, I. Elser, P. Werner, K. Herz, L. Stöhr, D. A. Imbrich, G. M. Nagy, D. Wang, M. R. Buchmeiser, *Macromolecules* 2019, 52, 4059–4066.
- [35] M. R. Buchmeiser, Chem. Eur. J. 2018, 24, 14295-14301.
- [36] R. Schowner, W. Frey, M. R. Buchmeiser, J. Am. Chem. Soc. 2015, 137, 6188-6191.
- [37] K. Herz, M. Podewitz, L. Stöhr, D. Wang, W. Frey, K. R. Liedl, S. Sen, M. R. Buchmeiser, J. Am. Chem. Soc. 2019, 141, 8264–8276.

Manuscript received: February 14, 2020 Accepted manuscript online: March 23, 2020 Version of record online: June 25, 2020